

9'3" x 25'6" deck with Rail graphics • Total height 13'1"

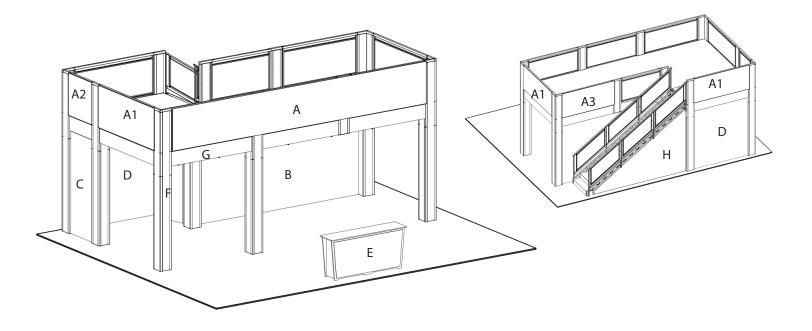
<u>9 x 26 double deck rental kit to include:</u>

(1) $9'3'' \times 25'6''$ second level with extended landing and straight staircase

- (1) 184" wide backwall with storage closet under stairs
- (1) 92" wide secondary backwall
- (1) "EV2" DW locking standalone counter, 84"w x 20"d black laminate top
- (1) gray sintra ceiling with 22 track lights
- (1) 1/4" thick frosted plex rail infills

CHOICE of black, white, or gray sintra provided standard for all solid infill walls that do not have graphics, unless described otherwise *White laminate standard for EV2 wall counter sides and standalone counter front and sides

Consult your account rep for options. Additional elements, merchandising and graphics are available



GRAPHIC SPECS

- $\overline{A. (1)}$ 288" w x 41" h rollable lamda graphic
- A1. (3) $93'' \le x + 41''$ h rollable lamda graphic
- A2. (1) $40'' \le 41''$ h rollable lamda graphic
- A3. (1) $87.5'' \le 41''$ h rollable lamda graphic
- B. (1) 183.5"w x 99" h Sintra Graphic (Back Wall)
- C. (2) 38.5" w x 99" h Sintra Graphic
- D. (2) 91.75" w x 99" h Sintra Graphic
- E. (1) 78"w x 35" h Counter Graphic


F. - (49 pieces total) 7-7/8" wide x various height column infill (4 sides per column plus upstairs inside) 1 example piece notated

- G. (9 pieces total) various widths x 14" high beam covers) 1 example piece notated
- H. angle wall beneath stairs


KIT PACKAGE PRICING DOES NOT INCLUDE chairs, benches, tables, computers, monitors/cables, and carpet. Additional elements, merchandising and graphics are available through your account representative.

Please follow our graphic file submission guidelines for all printed elements to avoid resubmission requests and delay. Allow at least 10 business days for graphic production.

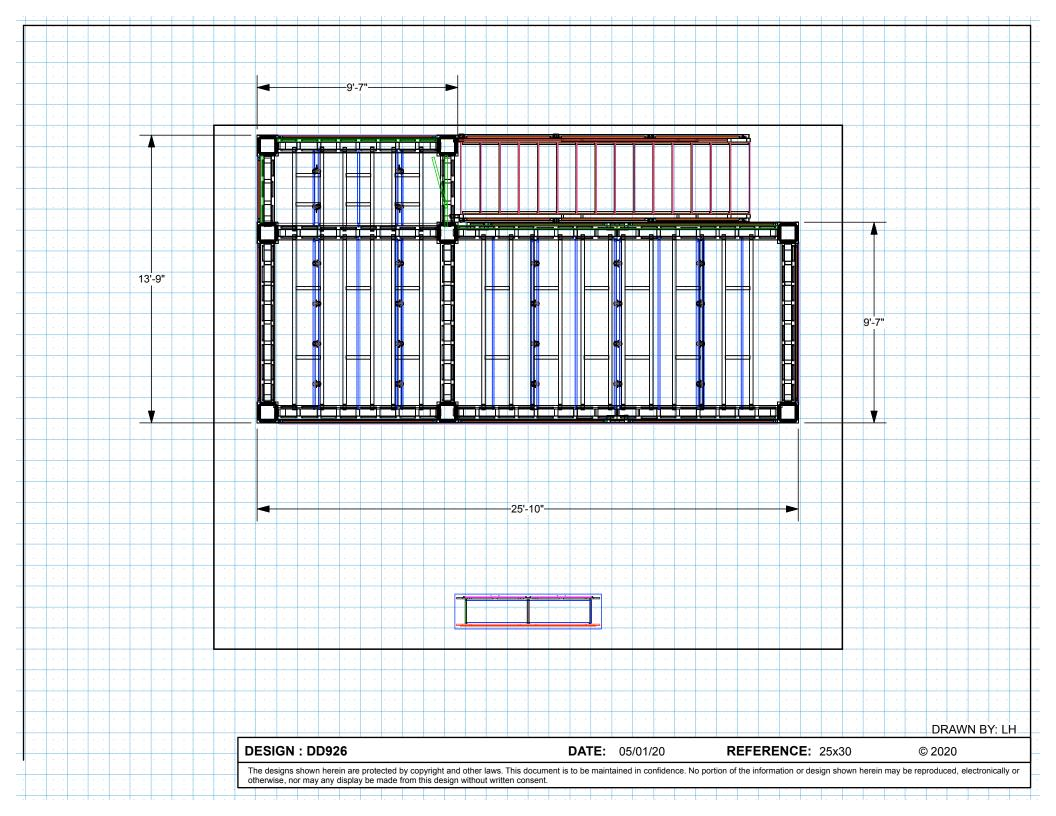


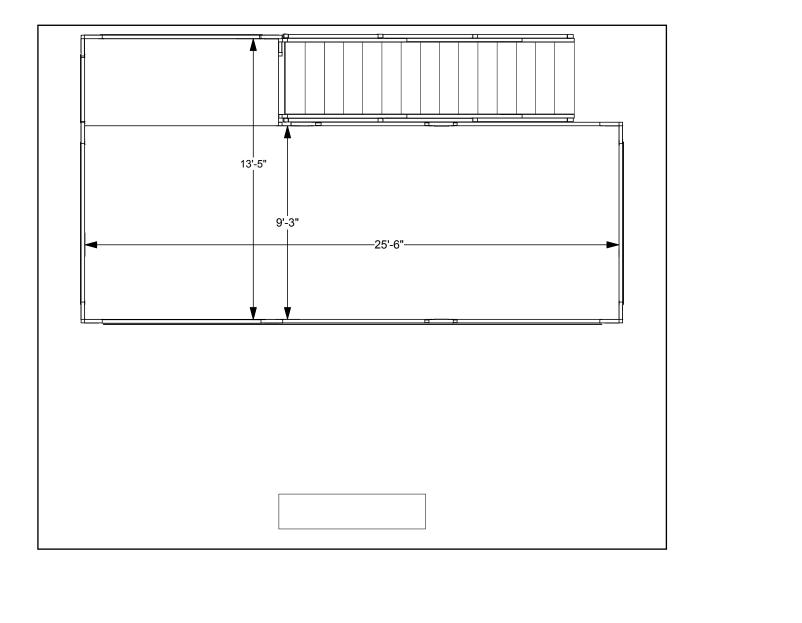






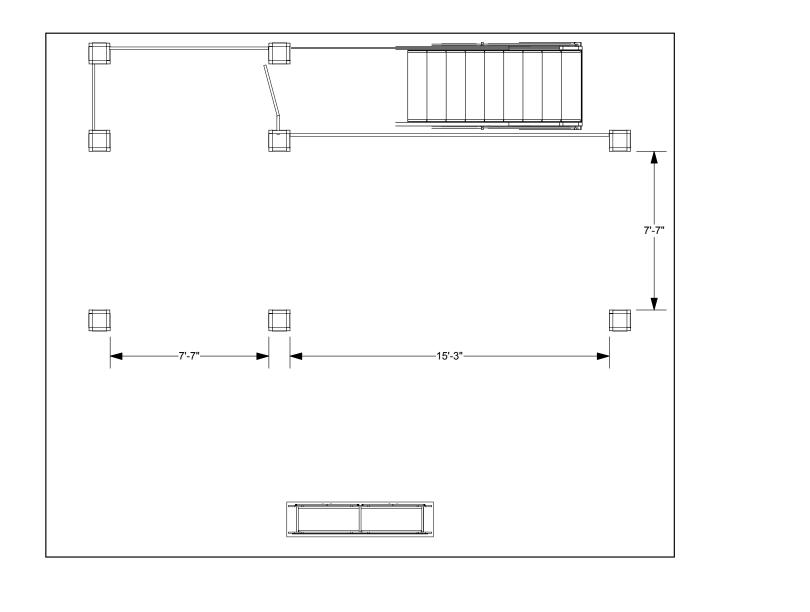






DRAWN BY: LH

DESIGN : DD926 DATE: 05/01/20 REFERENCE: 25x30 © 2020 The designs shown herein are protected by copyright and other laws. This document is to be maintained in confidence. No portion of the information or design shown herein may be reproduced, electronically or otherwise, nor may any display be made from this design without written consent.



DRAWN BY: LH

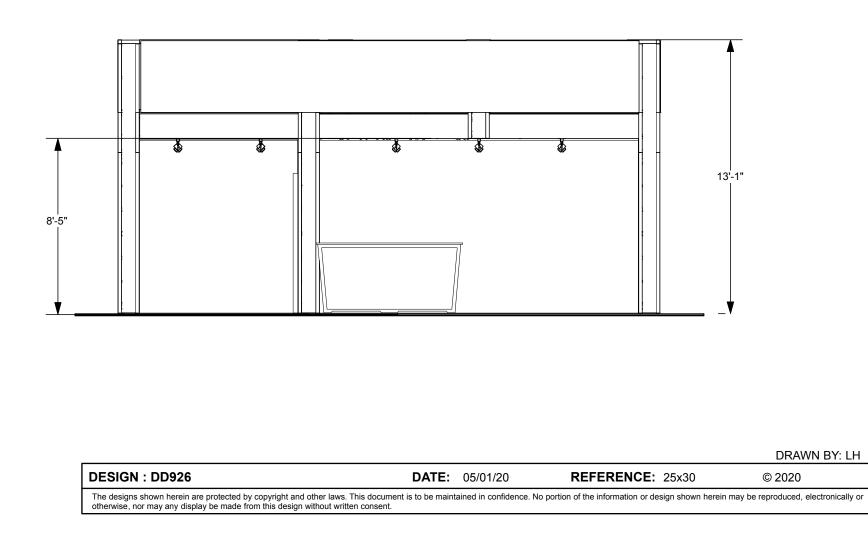
© 2020

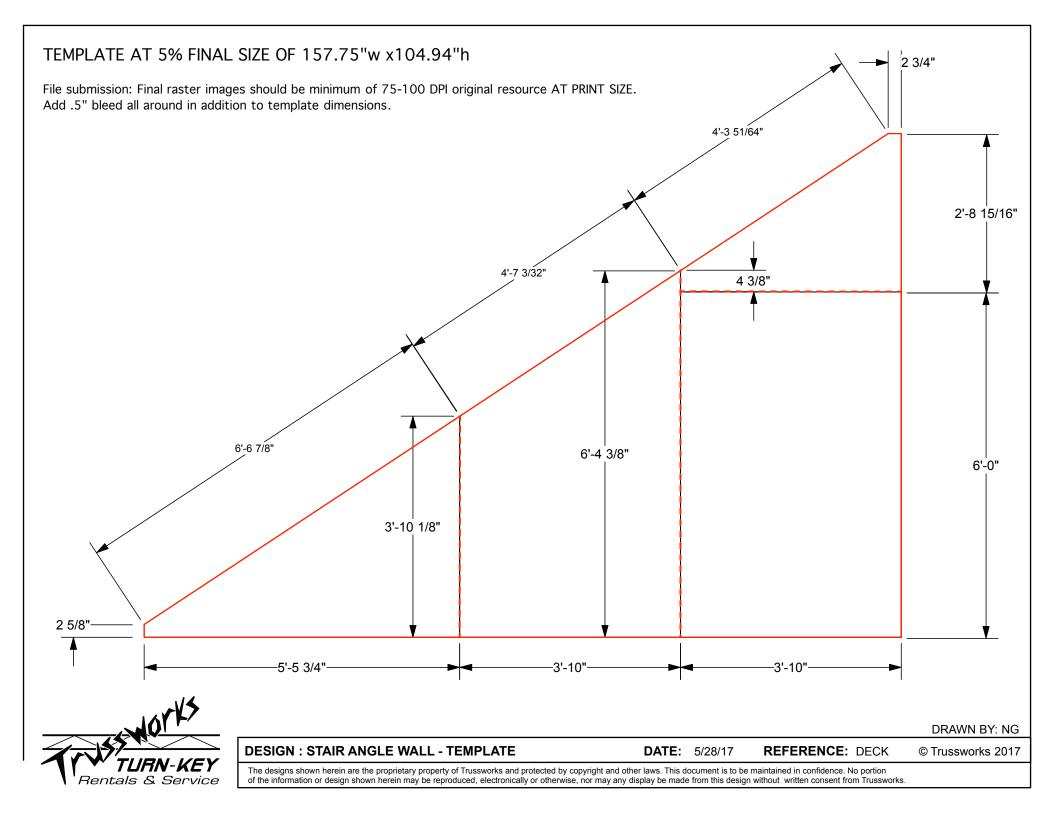
The designs shown herein are protected by copyright and other laws. This document is to be maintained in confidence. No portion of the information or design shown herein may be reproduced, electronically or otherwise, nor may any display be made from this design without written consent.

REFERENCE: 25x30

DATE: 05/01/20

DESIGN : DD926





EV2 STANDALONE DOUBLE WIDE COUNTER - STANDARD FRONT GRAPHIC SPECIFICATIONS

Graphic will be created as a low-tac adhesive fabric decal, **for one time use application.** Graphics must be reprinted for additional events.

Template shows maximum live graphic size of 78"w (at top) x 35"h. Profile cut art may be smaller, and will be centered on counter front. Vector cut lines must be provided in supplied art files for profile cut decals. White laminate counter front will be visible around decal.

COUNTER, 82"w x 39.25"h total dimension of front

